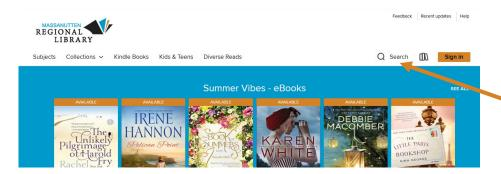
OverDrive Read




1. From the library's website (www.mrlib.org), navigate to Downloadable Media > Overdrive. Or go straight to www.mrl.overdrive.com.



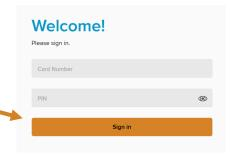


2. Browse for books on the home page, or use the search box to locate a specific title.

3. After locating the book you want, click Borrow.




4. Enter your library card number and 4-digit pin, then click Sign In.(You will have to click Borrow once more after signing in.)



5. A success message will appear in the center of the screen. In the message, click on **Read now in browser**. No downloads or software required!

Read now in browser

8. Start reading! Click on the pages to turn them. Click the menu for more options.



9. From the menu, you can go to other chapters (1), change the text size (2), toggle between black on white or white on black text (3), and more.

